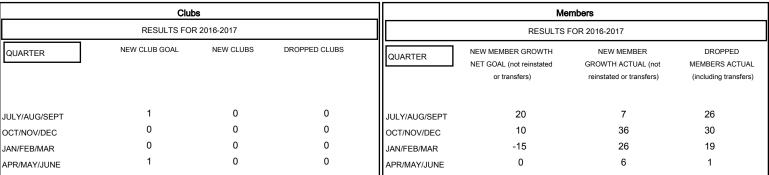


MONTHLY MEMBERSHIP PROGRESS REPORT

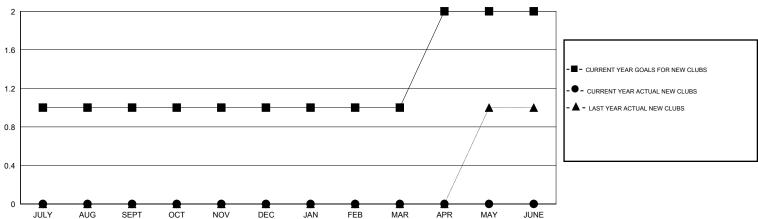
District 20 Y2

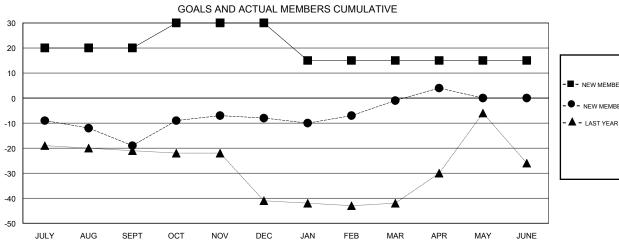
Results as of: 4/30/2017





GOALS AND ACTUAL NEW CLUBS CUMULATIVE





	-■- NEW MEMBER GROWTH NET GOAL
	- ● - NEW MEMBER GROWTH ACTUAL
_	- ▲ - LAST YEAR MEMBERSHIP ACTUAL
1	
_	

DROPPED CLUBS: 0	
DROPPED MEMBERS	
DECEASED	8
CLUB CANCELLED	0
OTHER	63
TOTAL	71

19 CLUBS OF 35 ADDED 1 OR MORE NEW MEMBERS	GENDER DISTR MALE FEMALE	691 (70.73%) 286 (29.27%)
CLICK HERE FOR CUMULATIVE MEMBERSHIP DATA	TOTAL FAMILY UNIT MEMBERS	

DUES

FAMILY MEMBERS PAYING HALF

184

95